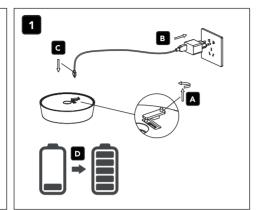
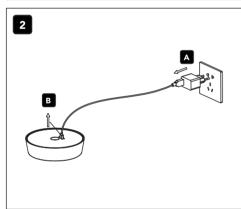
Zambelis

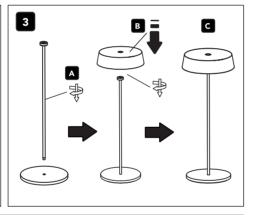


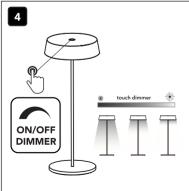
Pay attention

- 1.The first time before using, kindly remove the protective cover and recharge properly the product
- 2. The battery has overcharge protection function
- 3. Take into account that leaving the lamp charging for too long, could damage the battery









- 1.Quick touch: the lamp turns on at the first touch, while it turns off at the second touch
- 2.Long touch: the brightness gradually increases just by pressing the touch sensor for a long period; once reached the desired brightness, you can release the sensor touch. The light intensity will reach 100% degree by pressing the touch sensor for 4 seconds, and if you'll keep on pushing you'll notice that the brightness will gradually decrease until it will totally turns off.
- 3. While charging the sensor indicator will show a red light: once the charging will be complete, the sensor indicator will show a green light

OUTDOOR TABLE LIGHT



Please read instructions before commencing installation and retain for future reference.

SPECIFICATIONS

- Material: Aluminum PC Difusser
- Lamp type: LED , 2.2W , 3000K , 80Lm , CRi80
- Ingress Protection: IP54. Protection against entry of solid objects greater than 12mm in diameter.

INSTALLATION INSTRUCTIONS



Electrical products can cause death, injury, or damage to property. Maintenance and installation should only be carried out by a professional electrician.



The light source contained in this luminarie shall only be replaced by the manufacturer or his service agent or a similar qualified person.

- Firstly, kindly remove the protective cover and recharge properly the product.
 The USB cable and the adaptor are included in the box.
- Secondly, to turn on/off the lamp, please touch the switch on the top.

WARNING

- Make sure that the products is installed properly before connecting to electricity.
- Do not cover the fitting.



















